
"SOCIAL REPRESENTATIONS OF THE EUROPEAN UNION AND ITS MEMBER STATES IN THE DYNAMIC CONTEXT OF ITS ENLARGEMENT AND EUROPEAN CONSTITUTION ACHIEVEMENT"

Ilaria Bordini

15th International Summer School August, 25th/26th, 2009

<u>A BRIEF INTRODUCTION</u>



As the members of the Empire Parliamentary Association have stated:

"The old Europe has gone. The map is being rolled up and a new map is unrolling before us. We shall have to do a great deal of fundamental thinking and scrapping of old points of view before we find our way through the new continent which now opens before us." (Fitz-Gerald, 1946).

The numerous political transformations that have taken place since these words were spoken have confirmed this prediction. In the last fifty years, Europe has begun to acquire a new form: divided into two realities that are both distinct and interconnected: Europe and the European Union.

The political/institutional actions promoted by communitarian Europe are certainly beginning to influence our way of life and the way we perceive these two realities.




1950	May 9th, Robert Schuman, the French minister of foreign affairs puts forward a new idea for enduring peace with Germany. As coal and steel had been the main reasons for fights between the two countries he proposes to find a way to share these resources.				
1951	The European Community for Coal and Steel is founded (CECA). Six countries join: France, West Germany, Italy, Belgium, Netherlands, Luxembourg.				
1957	CECA member states sign the Rome Treaty: European Economic Community and European community for Atomic Energy (EURATOM) were born. The principle is that economic integration might underpin European union.				
1979	An European Parliament general election is held for the first time. Citizens of the member countries are called to send their delegates to a supranational institution.				
1989	November 9th, the Berlin wall falls. EEC launches the PHARE programme aimed at helping Central and Eastern European countries in several domains.				
1992	Rome Treaty is specified and better defined through the signature of the Maastricht Treaty. The EEC becomes European Union (EU). Other institutions are founded, namely the European Monetary Union and, the Foreign Policy for Common Security (PESC), and pillars of a common justice system are drafted. Old and new policies get coexist in the new EU framework.				
1993	"Copenaghen criteria" are defined in order to integrate former Soviet countries in the EU. These criteria consist of a number of political and economic freedom conditions to be fulfilled to join the common European market.				
1995	Austria, Finland and Sweden join the EU, now composed of 15 member countries.				
1997	Luxembourg European Council launches the enlargement programme for six incoming countries, namely Cyprus, Estonia, Hungary, Poland, Slovenia, Czech Republic, the "Luxembourg group" countries.				
1999	The common currency project is achieved. A timetable for the change over is defined for 12 member countries. Helsinki European council opens negotiations with other six incoming countries, namely Bulgaria, Latvia, Lithuania, Malta, Romania, Slovakia, the "Helsinki group". It is decided that Turkey can also be considered a candidate for full membership.				
2000	European council estimates that all newly formed Balkan countries can be considered potential candidates for membership. Nice European council modifies the Treaty to allow the entrants to have a share in Parliamentary seats and council procedures, commission composition criteria.				
2002	January 1st, the Euro is the only currency in 12 European countries. A Convention on future Europe is appointed. It has the objective of putting forward a draft of European constitution.				
2004	The enlargement is finally achieved. EU now counts 25 member countries.				
2005	Ratification of the Constitution Treaty, failed in two of the Founder Countries: France and Netherlands via popular referendum reject it.				
	In Luxembourg the treaty to join Bulgaria and Romania is signed and expected for the 1st of January 2007.				
2007	Since the 1st of January Bulgaria and Romania are members of the European Union. The euro becomes the official currency for Slovenia.				

- 1952: EC-6 Belgium, Germany, France, Italy, Luxembourg, the Netherlands	-1986: EC-12 entry of Spain and Portugal	- 2004: EC-25 entry of Cyprus, the Czech Republic, Estonia, Hungary, Latvia, Lithuania, Malta, Poland, Slovakia, Slovenia
- 1973: EC-9 entry of Denmark,		- 2007: EC-27 entry of Bulgaria and
Ireland, United Kingdom	- 1990: EC-12 German reunification	Romania
- 1981: EC-10 entry of Greece	- 1995: EC-15 entry of Austria, Finland, Sweden	"The transformation of the political geography of Europe has resulted in a plethora of new cartographic depictions. These maps of "new Europes" are a continuation of an historic sequence of cartographic definitions of Europe as a continental and as a cultural-political entity". (Vujakovic, P., 1993).

ITER DI RATIFICA DELLA COSTITUZIONE EUROPE A								
STATO MEMBRO	PROCEDURA	DATA						
Austria	Ratificato: decisione parlamentare	25 maggio 2005						
Belgio	Ratificato: decisione parlamentare	8 febbraio 2006						
Bulgaria	Ratificato: decisione parlamentare	1 gennaio 2007						
Cipro	Ratificato: decisione parlamentare	30 giugno 2005						
Estonia	Ratificato: decisione parlamentare	9 maggio 2006						
Grecia	Ratificato: decisione parlamentare	19 aprile 2005						
Ungheria	Ratificato: decisione parlamentare	20 dicembre 2004						
Italia	Ratificato: decisione parlamentare	6 aprile 2005						
Lettonia	Ratificato: decisione parlamentare	2 giugno 2005						
Lituania	Ratificato: decisione parlamentare	11 novembre 2004						
Malta	Ratificato: decisione parlamentare	6 luglio 2005						
Romania	Ratificato: decisione parlamentare	1 gennaio 2007						
Slovenia	Ratificato: decisione parlamentare	1 febbraio 2005						
Lussemburgo	Ratificato: referendum	10 luglio 2005						
Spagna	Ratificato: referendum	20 febbraio 2005						
Francia	Respinto: referendum	29 maggio 2005						
Paesi Bassi	Respinto: referendum	1 giugno 2005						
Danimarca	Processo di ratifica non completato							
Finlandia	Processo di ratifica non completato							
Germania	Processo di ratifica non completato							
Irlanda	Processo di ratifica non completato							
Polonia	Processo di ratifica non completato							
Portogallo	Processo di ratifica non completato							
Regno Unito	Processo di ratifica non completato							
Repubblica Ceca	Processo di ratifica non completato							
Slovacchia	Processo di ratifica non completato							
Svezia	Processo di ratifica non completato							

THE RESEARCH



Theoretical framework

Social Representation Theory (SRT) (Moscovici, S., 1961, 1976, 2000).
Social Memory. (Bartlett, 1932, Halbwachs, 1925, 1950, Lyons, 1993)
Multi-dimensional Identity (de Rosa, A.S., 1996)
Social Identity (Tajfel, 1968, 1978, 1981)

SOCIAL REPRESENTATIONS

SOCIAL IDENTITY SOCIAL MEMORY





Our aim is to analyze the evolution of the Social Representations of the Nation and of the European Union.





Questionnaire of a projective nature

- \rightarrow Associative Network (de Rosa, 1995, 2002),
- \rightarrow Questionnaire:
- Socio-demographic characters and knowledge of European countries;
- Attitude scale referring to the different European countries.

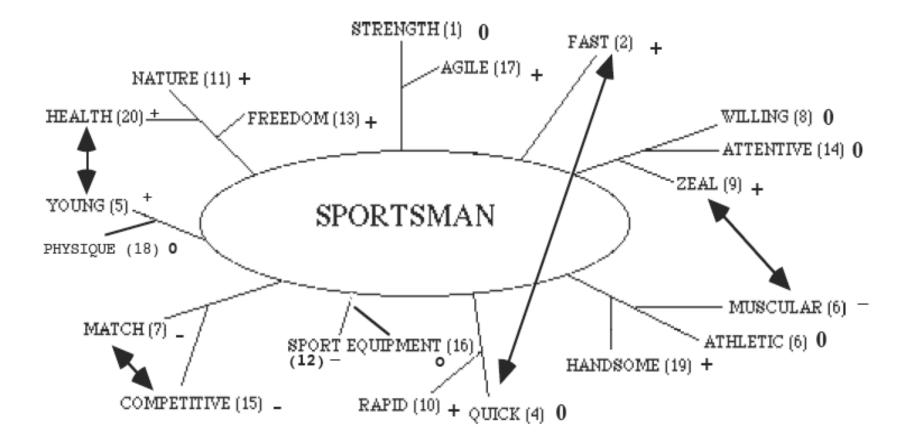
<u>Data analysis techniques</u>

- Polarity index (for the associative networks) 1
- Correlation analyses and multivariate analysis techniques, such as 2. the Lexical Correspondence Analysis (LCA)
- Software: SPAD.T package. *


What we are going to discuss now are preliminary results obtained by the comparison between those three studies:

- 1. The mother research 1993-1996
- 2. EuroSKYcompass 2002-2004
- 3. European Costitution 2005-2008

Associative Network



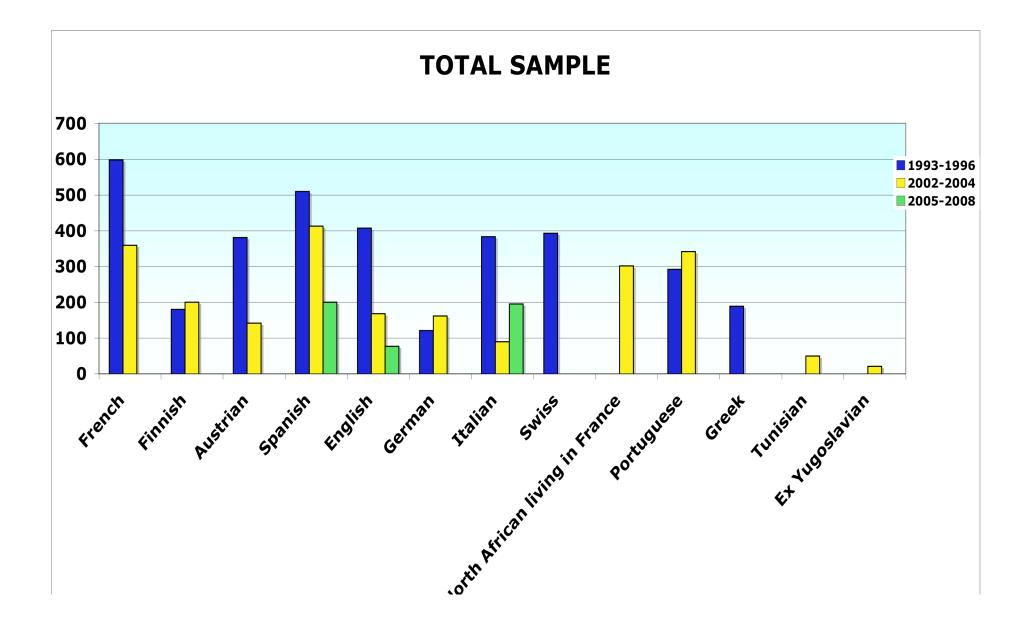
<u>SOME RESULTS</u>



The Sample

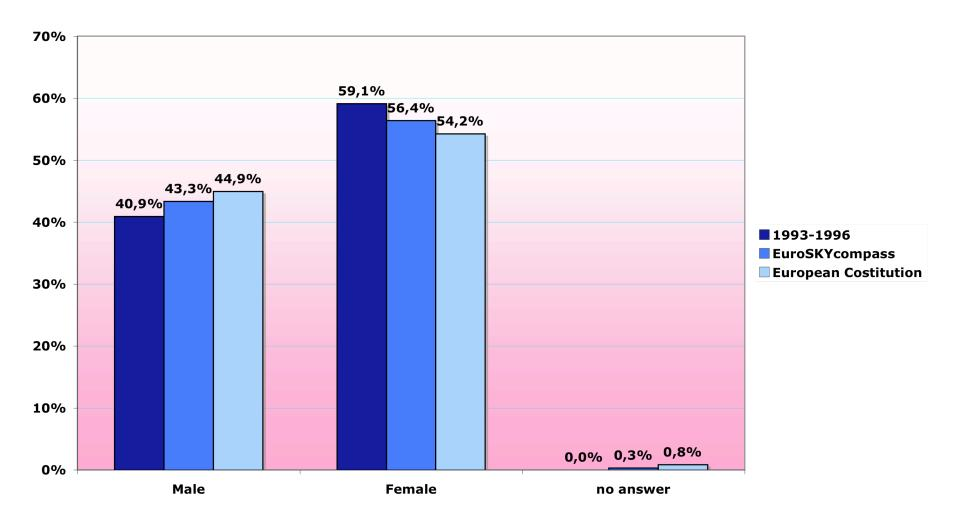
STUDY I		STUDY II		STUDY III	
MOTHER RESEARCH 1996)	H (1993-	EUROSKYCOMPASS (2002-2004)		EUROPEAN CONSTITUTION (2005- 2008)	
French	598	French	359		
Finnish	180	Finnish	200		
Austrian	381	Austrian	142		
Spanish	510	Spanish	413	Spanish	200
English	407	English	168	English	77
German	121	German	162		
Italian	383	Italian	90	Italian	195
Swiss	393	North African living in France	302		
Portuguese	292	Portuguese	342		
Greek	189	Tunisian	50		
		Ex Yugoslavian	21		
Tot.	3454	Tot.	2251	Tot.	472

Study1-Study2-Study3



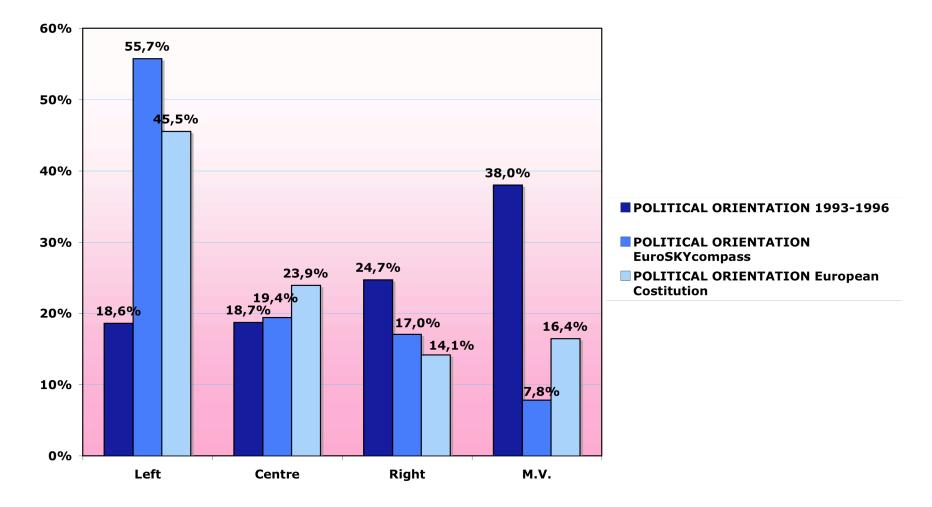
Study1-Study2-Study3

SEX



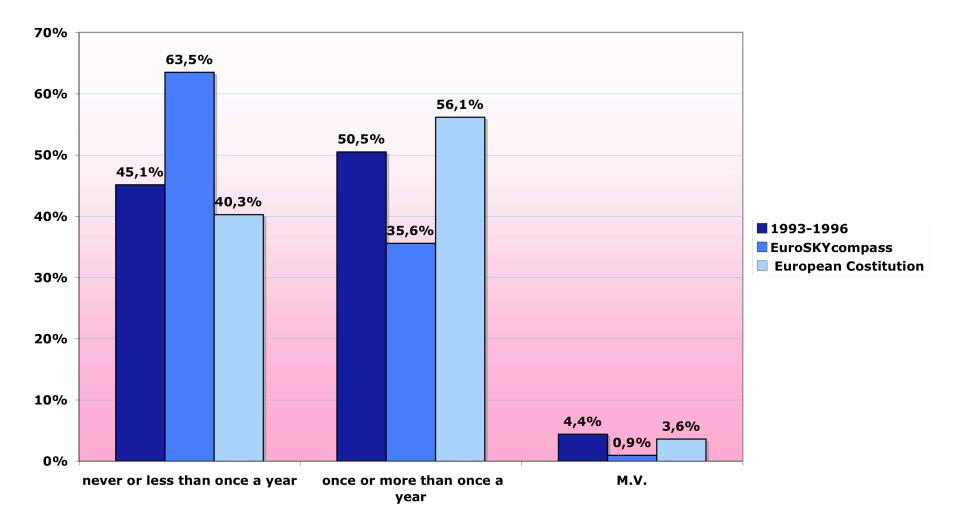
Study1-Study2-Study3

POLITICAL ORIENTATION




Study1-Study2-Study3

TRAVELING IN EUROPE



RESULTS OF THE ASSOCIATIVE NETWORK

NATION EUROPE EUROPEAN CONSTITUTION



Stimulus-word

 Mother research 1993-1996: Nation, CE, N/S, E/W, Me, Boundaries, 12 CEE Countries.
EuroSKYcompass 2002-2004: N/S, E/W, Nation, Europe, World.
European Constitution 2004-2008: Nation, Europe, European Constitution.



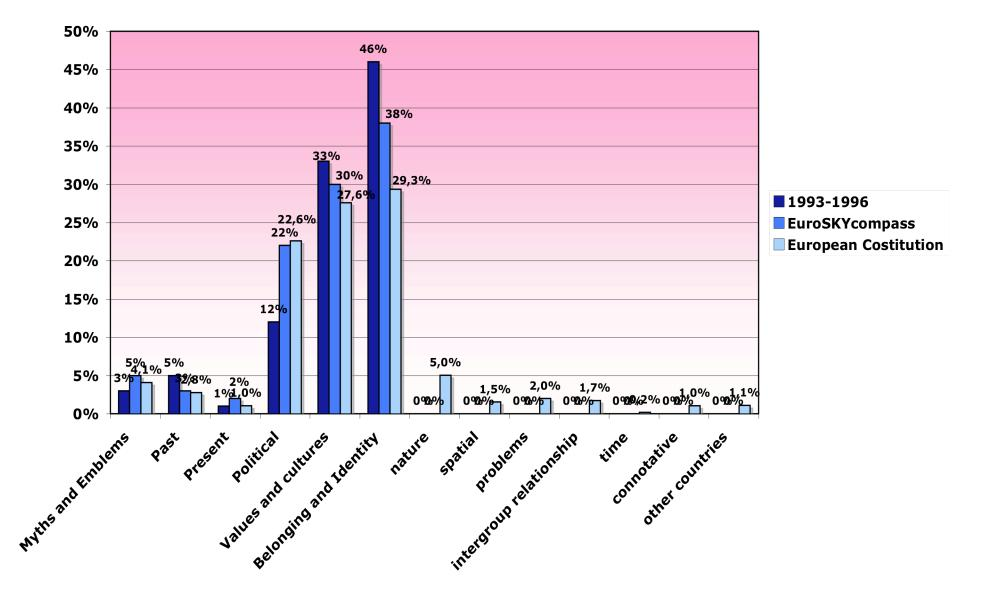
Categorization

- 1. Myths and Emblems
- 2. Past events and characters
- 3. Present events and characters
- 4. Political-legislative and institutional-organizational elements
- 5. Values and cultures
- 6. Belonging and Identity
- 7. Nature and geographical elements
- 8. Spatial elements
- 9. Problems and catastrophes
- 10. Intergroup relationship
- 11. Time
- 12. Connotative
- 13. Other countries



STUDY1-STUDY2-STUDY3

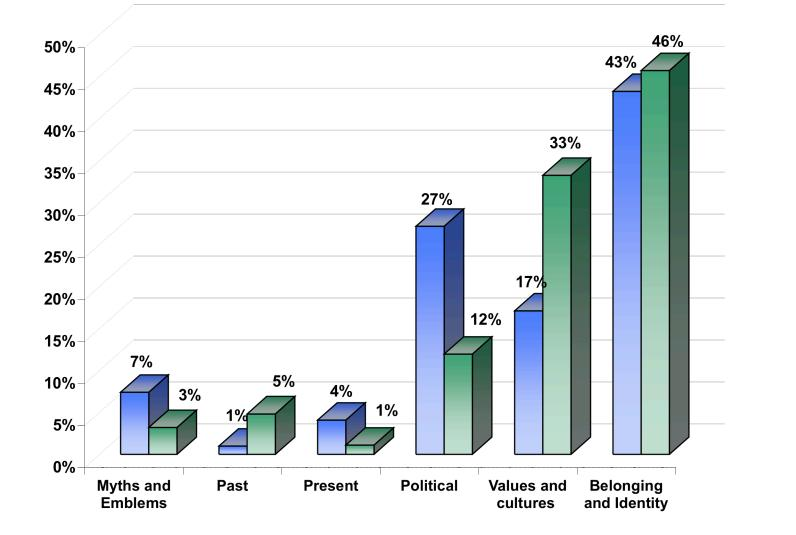
Categories Comparison



MOTHER RESEARCH



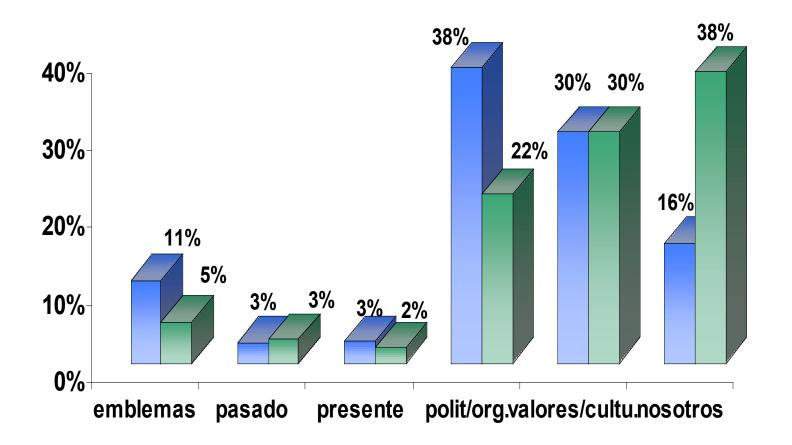
UE UE



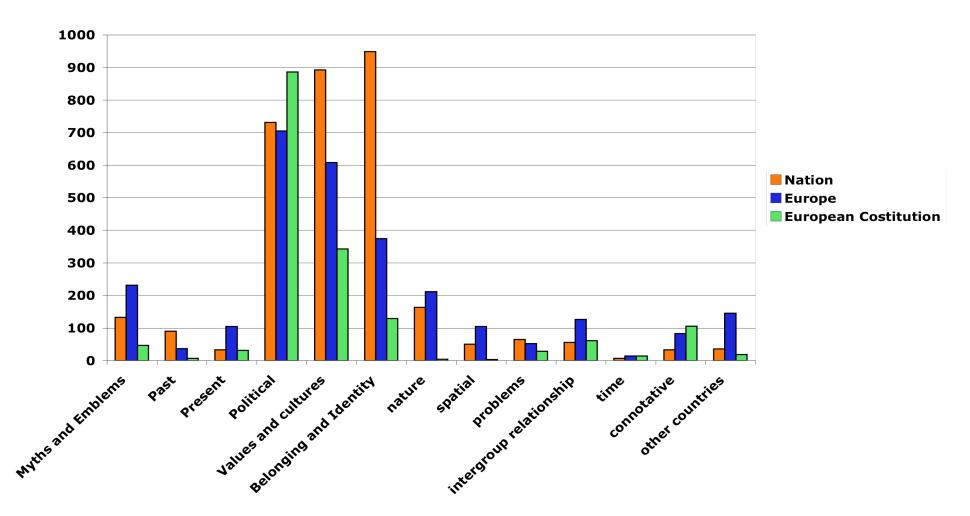
EuroSKYcompass

Categorías Eurosky 2003

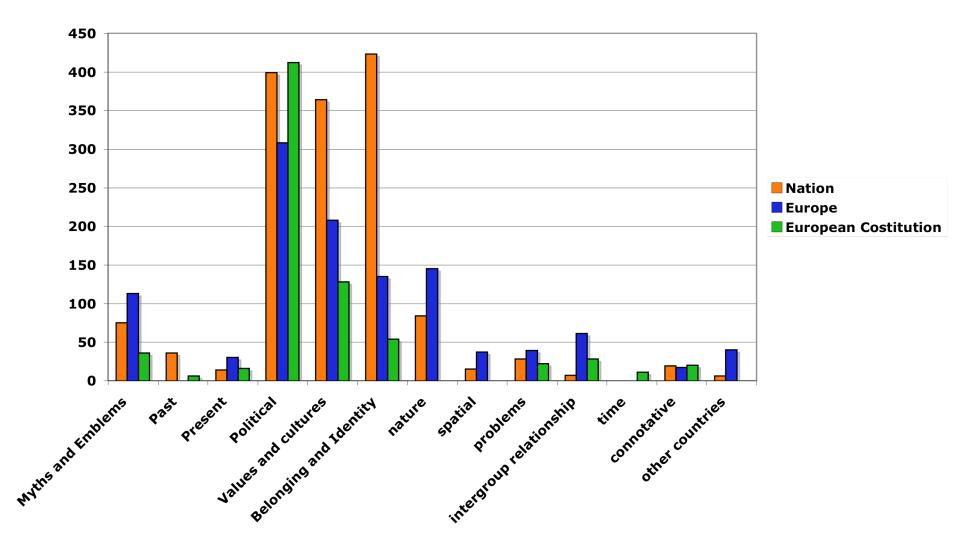
EuropaNación



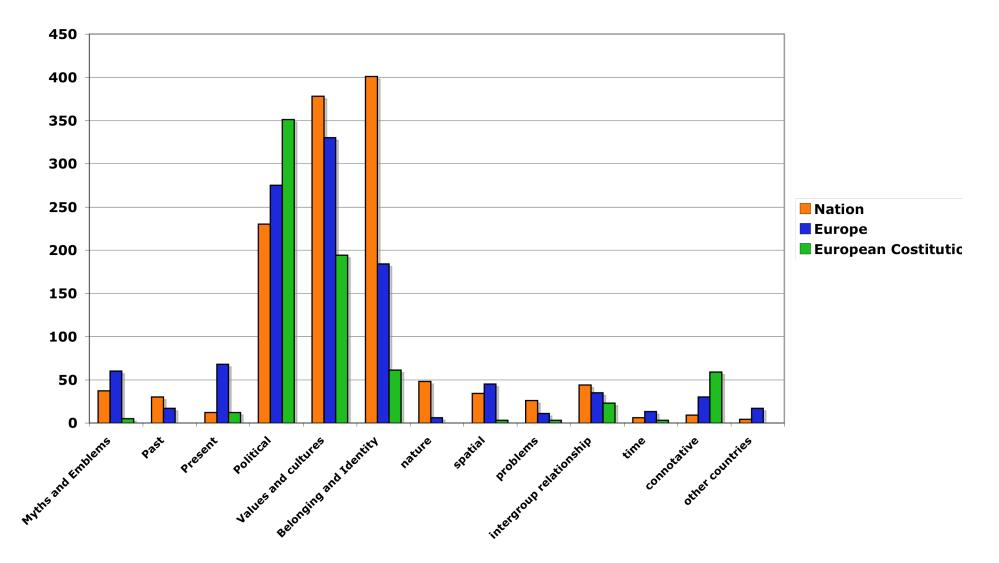
Total Categories



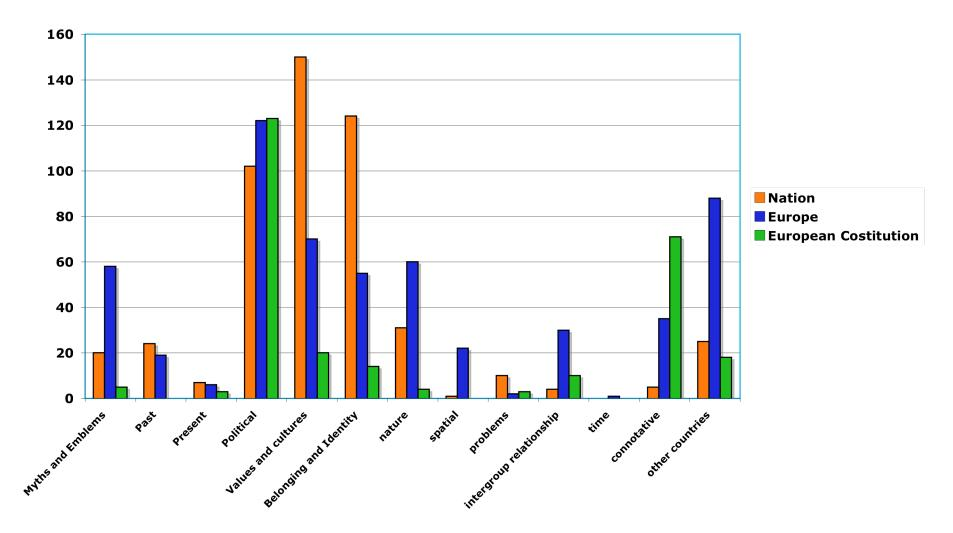
Italian sample



Spanish sample

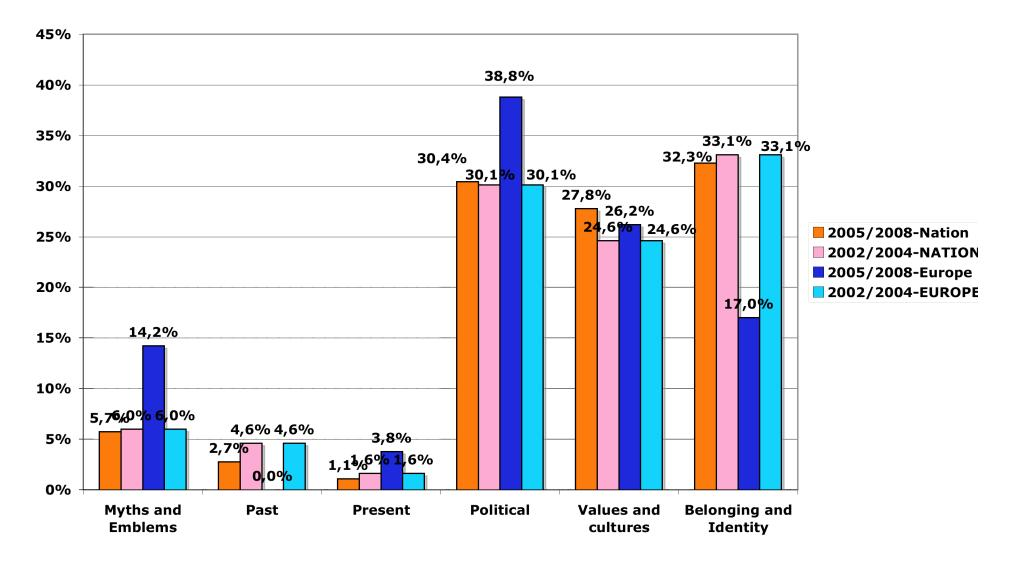


British sample



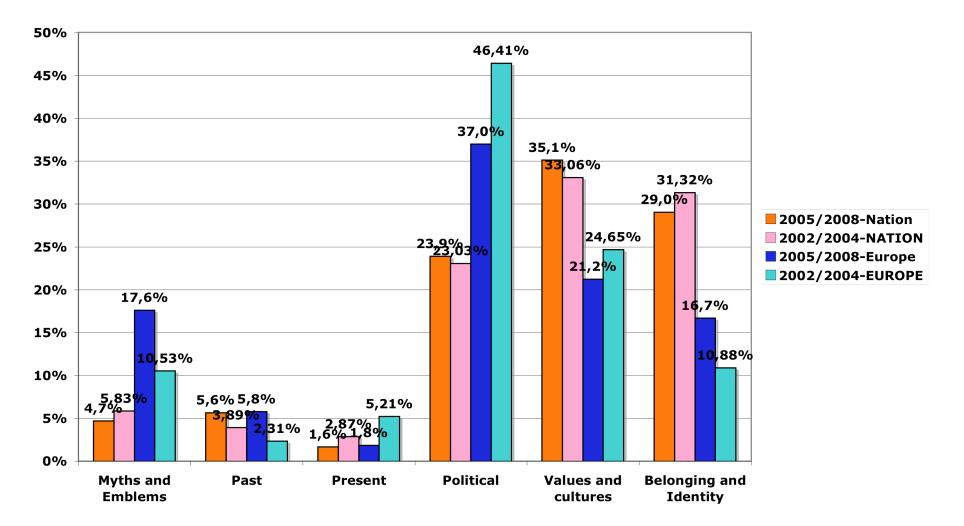


2002/2004-2005/2008 ITALIAN Sample Comparison



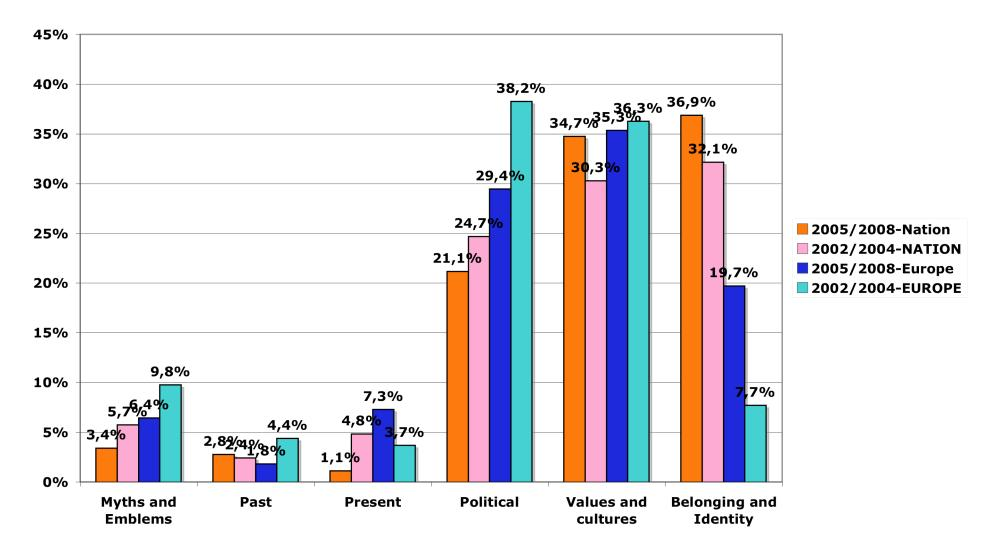


2002/2004-2005/2008 BRITISH Sample comparison






2002/2004-2005/2008 SPANISH Sample Comparison



<u>CONCLUSION</u>



CONCLUSION

REGARDING THE TOTAL SAMPLE

- SR of Nation+Europe comparison: 1993-1996/2002-2004/2004-2008
- \cdot Less \rightarrow culture & values, belonging and identity dimensions
- More -> political dimension.

1993-1996 SR of Nation:

- More —> culture & values, belonging and identity dimensions
- Less political dimension.

1993-1996 SR of Europe:

- •More ---- belonging and identity dimension
- •Less ____ culture & values dimension.
- •<u>More</u> <u>political dimension</u>.



REGARDING 2005-2008 Total SAMPLE

2005-2008 SR of Nation:

More -->culture & values, belonging and identity dimension
Less -->political dimension.

2005-2008 SR of Europe:

- •<u>More</u> <u>political dimension</u>.
- •Less ____ culture & values dimension.
- •Less belonging and identity dimension

2005-2008 SR of European Constitution:

- •<u>More</u> political dimension.
- Less --> culture & values dimension.
- •Less belonging and identity dimension



2002-2004/2005-2008 Steps

<u>A comparison between the ITALIAN, BRITISH AND</u> <u>SPANISH</u>SAMPLE

ITALIAN: SR OF NATION: → =categories SR OF EUROPE: ·<u>More</u> → <u>political dimension</u> ·<u>Less</u> → <u>belonging and identity dimension</u>

More — emblems dimension

•BRITISH: SR OF NATION: → =categories SR OF EUROPE: •Less → political dimension •More → belonging and identity dimension

•<u>More</u> \rightarrow <u>emblems dimension</u>

<u>SPANISH</u>: SR OF NATION:

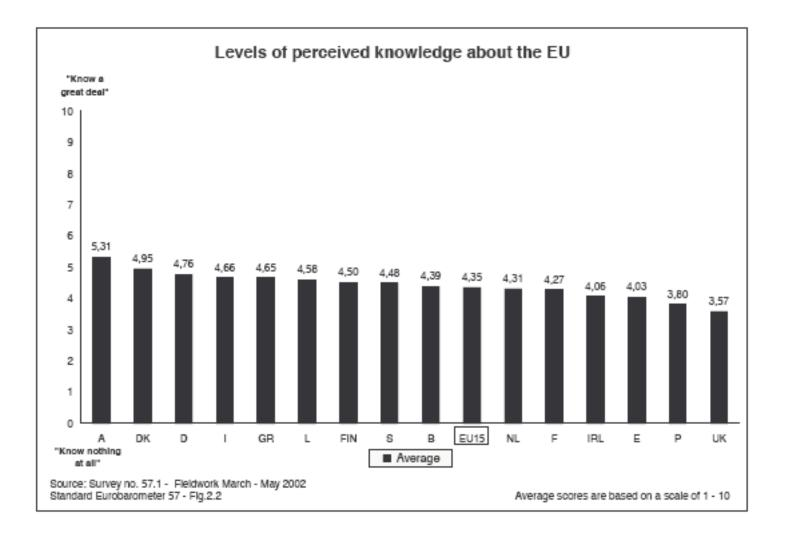
•<u>More</u> <u>culture & values dimension</u>

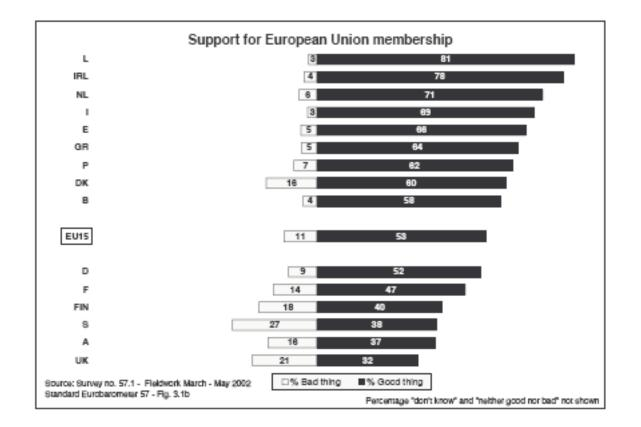
- •More belonging and identity dimension
- •Less political dimension

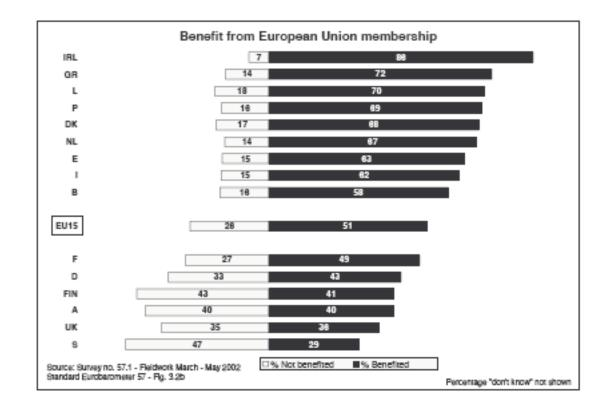
SR OF EUROPE:

•More belonging and identity dimension

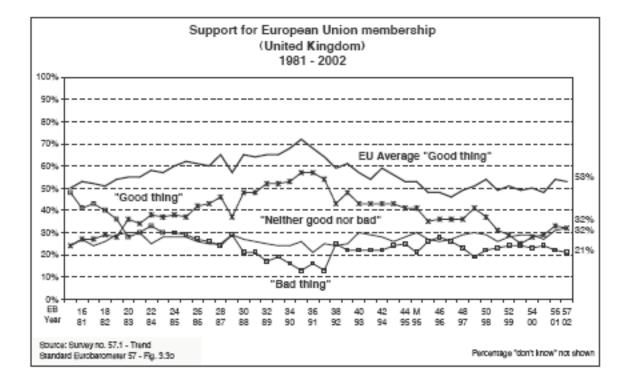
- Less -> political dimension
- •<u>More</u> <u>emblems dimension</u>

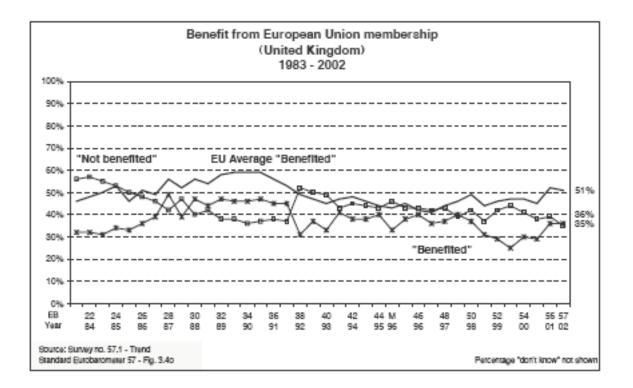


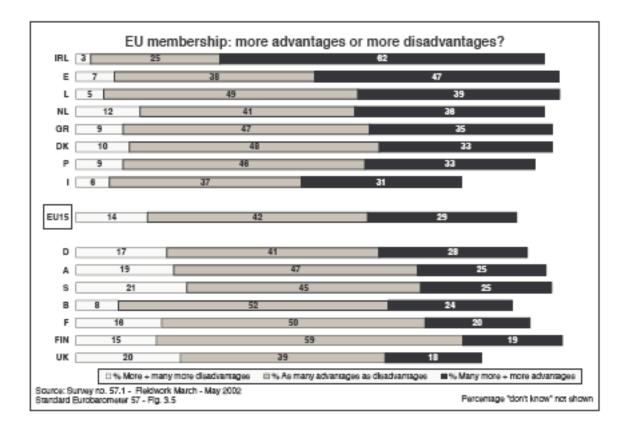


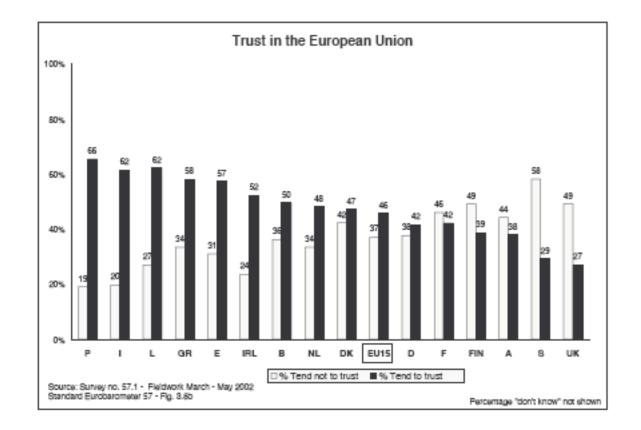


UNITED KINGDOM

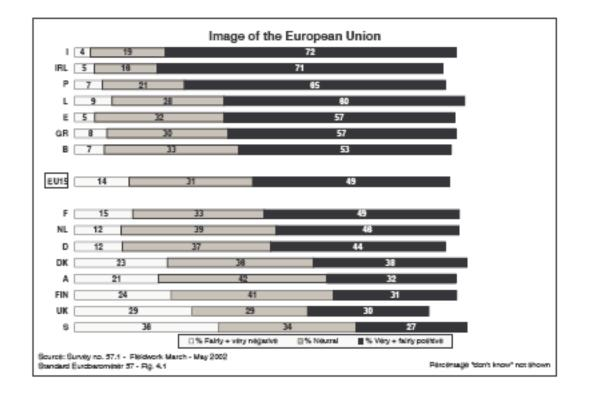








Trust in the EU institutions and bodies (Median score - % saying tend to trust for the 10 institutions and bodies, by country)		
Country	Median	
Luxembourg	56	
The Netherlands	49	
Ireland	48	
Finland	45	
Italy	44	
Denmark	44	
Belgium	42	
Portugal	41	
France	39	
Germany	39	
Spain	39	
EU15	39	
Greece	38	
Austria	38	
Sweden	33	
United Kingdom	20	



TOP THREE MOST FREQUENTLY MENTIONED MEANINGS OF THE EU (IN %, BY MEMBER STATE)				
Belgium		Luxembourg		
The euro	71	The euro		
Freedom of movement	47	Peace		
Peace	29	Freedom of movement		
Denmark		The Netherland		
Freedom of movement	51	The euro		
Peace	44	Freedom of movement		
Stronger say in the world	35	Stronger say in the world		
Germany		Austria		
The euro	54	The euro		
Freedom of movement	47	Freedom of movement		
Peace	46	Waste of money		
Greece		Portugal		
Freedom of movement	50	The euro		
The euro	44	Freedom of movement		
Peace	43	Economic prosperity		
Spain		Finland		
Freedom of movement	54	The euro		
The euro	49	Freedom of movement		
Economic prosperity	35	Bureaucracy		
France		Sweden		
The euro	55	Freedom of movement		
Freedom of movement	52	Bureaucracy		
Cultural diversity	35	Waste of money		
Ireland		United Kingdo		
Freedom of movement	43	Freedom of movement		
Economic prosperity	41	The euro		
The euro	40	Waste of money		
Italy				
Freedom of movement	63			
The euro	55			
Stronger say in the world	34			

IONED MEANINGS OF THE EU R STATE)		
Luxembourg	9	
The euro	67	
Peace	58	
Freedom of movement	57	
The Netherlands		
The euro	59	
Freedom of movement	48	
Stronger say in the world	40	
Austria		
The euro	50	
Freedom of movement	39	
Waste of money	31	
Portugal		
The euro	42	
Freedom of movement	41	
Economic prosperity	25	
Finland		
The euro	57	
Freedom of movement	56	
Bureaucracy	32	
Sweden		
Freedom of movement	59	
Bureaucracy	53	
Waste of money	51	
United Kingdom		
Freedom of movement	35	
The euro	24	
Waste of money	23	

Top Three Most Wil (in %, by Memi		ат Wid Мемв	
Belgium			
More drugs & crime	67		
More unemployment	64		
Big countries decide	55		
Denmark			
Big countries decide	66		
More drugs & crime	62		
Loss of social benefits	51		
Germany			
More unemployment	74		
Loss of social benefits	66		
More drugs & crime	61		
Greece			
More unemployment	78		
More drugs & crime	71		
Big countries decide	65		
Spain			
More unemployment	66		
More drugs & crime	59		
An economic crisis	50		
France			
More unemployment	77		
More drugs & crime	75		
Loss of social benefits	66		
Ireland			
More drugs & crime	66		
Big countries decide	59		
More unemployment	53		
Italy			
More drugs & crime	55		
Big countries decide	51		
More unemployment	50		

SPREAD FEARS R STATE)			
Luxembourg)		
More drugs & crime	73		
More unemployment	70		
Big countries decide	60		
The Netherlan	ds		
More drugs & crime	70		
Big countries decide	67		
Loss of social benefits	56		
Austria			
More unemployment	65		
Loss of social benefits	61		
More drugs & crime	58		
Portugal			
More drugs & crime	81		
More unemployment	75		
An economic crisis	72		
Finland			
More drugs & crime	83		
Big countries decide	73		
More unemployment	60		
Sweden			
More drugs & crime	80		
Big countries decide	74		
Loss of social benefits	56		
United Kingdom			
More drugs & crime	65		
Loss of national identity	61		
Country will cease to exist	60		

